

Bird's nest prevention device

The quality of lockstitch at the start of sewing is improved.

It can be easily retrofitted and is effective for "bird's nest prevention" at the start of lockstitch.


This is an optional device that can be retrofitted to prevent the "bird's nest" that occurs at the start of sewing in the thread trimming machine. The processing process such as thread trimming at the start of sewing part can be omitted, and productivity is improved. Since the needle thread after thread trimming is clamped, the start of sewing is stable even when sewing is started from the edge of the material.



By automatically grasping the needle thread at the start of sewing and realizing the optimum amount of needle thread, it is effective for not only "improvement of quality at the start of sewing" but also "bird's nest prevention".

Length of remaining thread is 3 mm or less!!

Examples of sewing from the edge of fabric












Standard accessory







This device can be used in a variety of processes.







воттом





LABEL ZIPPER

POCKET

SLEEVE TOPSTITCH

JEANS ZIPPER TOP STITCH

Introduction of Optional Presser foot for Bird's nest prevention device

Attached as standard equipment

Standard presser foot



Option

 Presser foot with moving guide (left of right)

<Size> 1/32, 1/16, 1/8, 1/4



 Presser foot with fixed guide (left or right)

<Size> 1/32, 1/16, 3/16, 1/8, 1/4



Replacing a foot can be very easy.

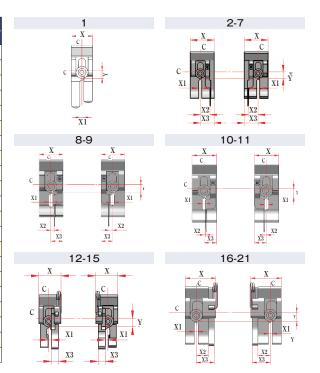


Disk knife Parts no.: JSH-001-10.SH

The knife is rotated 360° by vibration during sewing to maintain the optimal cutting quality.

■ List of Optional presser foot for Bird's nest prevention device

	PART No.	DESCRIPTION	SIZE				
No.			Х	X1	X2	ХЗ	Υ
1	JSH-001-11A	Flat presser(Standard Presser Foot)	11.2	2.0	-	-	4.4
2	JSH-001R1-4	Presser foot with fixed guide(1/4,right)	15.8	2.0	6.4	9.2	4.45
3	JSH-001R1-8	Presser foot with fixed guide(1/8,right)	12.8	2.0	3.2	6.6	4.45
4	JSH-001R3-16	Presser foot with fixed guide(3/16,right)	15.8	2.0	4.8	9.2	4.45
5	JSH-001L1-4	Presser foot with fixed guide(1/4,left)	15.8	2.0	6.4	9.2	4.45
6	JSH-001L1-8	Presser foot with fixed guide(1/8,left)	12.8	2.0	3.2	6.2	4.45
7	JSH-001L3-16	Presser foot with fixed guide(3/16,left)	15.8	2.0	4.8	9.2	4.45
8	JSH-001R1-16	Presser foot with fixed guide(1/16,right)	12.8	2.0	1.6	6.6	4.45
9	JSH-001L1-16	Presser foot with fixed guide(1/16,left)	12.8	2.0	1.6	6.2	4.45
10	JSH-001R1-32	Presser foot with fixed guide(1/32,right)	12.8	1.8	0.8	6.6	4.45
11	JSH-001L1-32	Presser foot with fixed guide(1/32,left)	12.8	1.8	0.8	6.2	4.45
12	JSH-001AR1-16	Presser foot with moving guide(1/16,right)	12.6	2.0	-	4.0	4.8
13	JSH-001AR1-32	Presser foot with moving guide(1/32,right)	12.6	2.0	-	4.0	4.8
14	JSH-001AL1-16	Presser foot with moving guide(1/16,left)	12.6	2.0	-	4.0	4.8
15	JSH-001AL1-32	Presser foot with moving guide(1/32,left)	12.6	2.0	-	4.0	4.8
16	JSH-001AR1-4	Presser foot with moving guide(1/4,right)	15.7	2.0	6.4	9.4	4.8
17	JSH-001AR1-8	Presser foot with moving guide(1/8,right)	14.6	2.0	3.2	8.2	4.8
18	JSH-001AR3-16	Presser foot with moving guide(3/16,right)	15.7	2.0	4.8	7.8	4.8
19	JSH-001AL1-4	Presser foot with moving guide(1/4,left)	15.7	2.0	6.4	9.4	4.8
20	JSH-001AL1-8	Presser foot with moving guide(1/8,left)	14.6	2.0	3.2	8.2	4.8
21	JSH-001AL3-16	Presser foot with moving guide(3/16,left)	15.7	2.0	4.8	7.8	4.8



■ Applicable models & Device part No.

Annaliaakla madala	Device part No.			
Appalicable models	Side mounted	Backhold		
DDL-9000C-F	-			
DDL-9000C-S / DDL-9000B				
DDL-900B / DDL-900BB / DDL-900A	JSH-PBNS01	JSH-PBNB01		
DDL-8700-7 / DDL-8700B-7 / DDL-8100B-7	JOHN BROOT			
DDL-7000A				
DDL-8000A	JSH-8000APBNS01	JSH-8000APBNB01		
DDL-900C	JSH-900CPFUS-00/J	JOH-OUUUAPBINDU I		

 Since the device for DDL-8000A, DDL-900C can be directly used only by connecting to the sewing machine control box, no dedicated control box is included.



Registered Organization: JUKI CORPORATION Head Office The Scope of the Registration: The activities of research, development, design, sales, distribution, and maintenance services of industrial sewing machines, household sewing machines and industrial robots, etc., including sales and maintenance services of data entry systems.



CUSTOMER BUSINESS COMPANY

2-11-1, TSURUMAKI, TAMA-SHI, TOKYO 206-8551, JAPAN PHONE: (81) 42-357-2360 FAX: (81) 42-357-2380 https://www.juki.co.jp/en

- * Specifications and appearance are subject to change without prior notice for improvement.
- *Read the instruction manual before putting the machine into service to ensure safety.
- * Head the instruction manual before putting the machine into service to e
 * This catalogue prints with environment-friendly soyink on recycle paper.
- * Paper from responsible sources FSC™ C001712