

Products complied with JUKI SUSTAINABLE PRODUCTS Standard (JUKI own standard)

The products are paying attention to environmental impact reduction, better working environment and helping create smart factory. The power consumption is reduced by 25% or more compared to conventional products.





AUGUST, 2024 Printed in Japan(TN)



JUKI CORPORATION

2-11-1, TSURUMAKI, TAMA-SHI, TOKYO 206-8551, JAPAN PHONE: (81) 42-357-2370 FAX: (81) 42-357-2274

https://www.juki.co.jp/en

- Specifications and appearance are subject to change without prior notice for improvement. • Read the instruction manual before putting the machine into service to ensure safety
- QR code is a registered trademark of DENSO WAVE INCORPORATED.





LK-1900C Series

Computer-controlled, High-speed, Bartacking Sewing System

World's highest class sewing speed of 3,300 sti/min! Established computer-controlled bartacking machine is now further evolved.

Inspire the Knowledge in Sewing Adjustment Epoch-making Sewing Systems in history



Computer-controlled, High-speed, Bartacking Sewing System

LK-1900C Series

Computer-controlled, High-speed, Bartacking Sewing System

LK-1900C Series





Digital sewing system proposes the production process added with a computerized new value to all the people who engage in production.



Increased productivity



Higher productivity

The LK-1900C has achieved the maximum sewing speed of 3,300 sti/min. The new mechanism contributes to increased rigidity of the machine driving section. In addition, greater speed is achieved through the reviewing of the Oiling System.

• The LK-1900CW (with a 1.8-fold capacity hook) runs at a speed of 3,000 sti/min.

Easier alignment of sewing positions

Patent pending

The "built-in LED marking light" facilitates positioning of bartacking to reduce unnecessary operation for placing the fabric. The irradiation width of the marking light is adjustable.

• Some types of the work clamp foot may hide the irradiated light.



Example of The H type thread guide installed.



Standard LCD panel / Control box integrated with the machine head

The control box integrated with the machine head, originally designed by JUKI, is adopted. The number of standard patterns is 100. As many as 999 patterns (500,000 stitches) can be stored in memory. The new upright type operation panel is installed on the side face of the machine head to allow the operator to operate the machine without averting his/her eyes, during sewing, from the bartack being sewn. In addition, the table surface can be used widely. The operation panel can also be installed on the

• If you want to install the operation panel on the table, an optional connecting cable (1.2 m) will be necessary. Part number: 40297363



Standard LCD panel: To be



Control box integrated with

Two-way data communication function optional for sewing machine data using an NFC terminal

The standard LCD panel is provided as standard with a USB port to facilitate data management between sewing machines and update of software. If you additionally use the optional NFC terminal, bidirectional data communication is enabled with a

commercially-available Android terminal ≣in a non-contact manner. This enables guick sharing of pre-set sewing data with other sewing machines to reduce the time required for set-up changing.

Ontional NFC terminal:

Part number 40289481







The sewing machine can be paired with equipment which supports NFC (Near Field Communication) only by holding the equipment over the sewing machine

NFC terminal optional

Android OS Version 6.0 is recommended to use JUKI Smart APP. (Operation is confirmed with respect to Versions 5.0 and later.)
Contact JUKI distributor in your area for how to use the application software.

Movable eye guard device

The movable eye guard device protects eyes only during sewing. When the sewing machine is at rest, the eye guard automatically goes up to provide a clear view of the needle entry area, thereby allowing the operator to place the fabric smoothly.

• Movable eye guard kit: Part number 40297869



1.8-fold capacity hook type is supported: LK-1900CW

LK-1900C-WS has adopted a 1.8-fold capacity hook to reduce the time required for thread changing by half in comparison with the standard hook. The maximum sewing speed has been significantly increased to 3,000 sti/min to contribute to increased production capacity.



Various functions

Excellent workability and operability

- The direct-drive head (with no belt), which is directly connected to a compact AC servomotor, achieves outstanding. This head helps create a comfortable working environment with reduced vibration and noise.
- The arm section of the machine head is fitted with a hand pulley. This allows the operator to visually check the needle entry points.

Many different sewing patterns

The machine is provided as standard with 100 different sewing patterns. The machine permits easy changeover of sewing patterns for effortless execution of an inexhaustible range of sewing specifications.

Auto-lifter mechanism utilizing a system

- The machine is provided as standard with auto-lifter that uses a stepping-motor system. This helps reduce operator fatigue.
- It is also possible to change over the stroke of the auto-lifter from a onestep stroke to a double-step stroke, which offers easier positioning of a material on the machine. For the double-step stroke, an intermediate stopping height can be established on the operation panel.
- The work clamp foot lift can be set to a maximum of 17 mm. (Standard 14 mm)

Excellent seam quality

Needle thread grasping mechanism helps produce consistent knot tying at the beginning of sewing. (This device has been factory-set to "invoking prohibited" status at the time of delivery.) • In the case "T" is selected for the work clamp foot/thread clamp

The sewing starting point can be corrected

The sewing starting point can be moved in the X and/or Y directions. The position of the sewing pattern can be corrected in accordance with the shape of the work clamp foot.

Oil stains are eliminated

- Thanks to our advanced dry-head technology, the frame (needle bar and thread take-up) no longer requires lubrication. This prevents the material from being stained with lubricating oil.
- Just a small quantity of clean oil is supplied from the oil tank to the hook

The machine is provided as standard with the active tension (electronic thread tension control mechanism)

- Since the machine is provided with an active tension mechanism, it is able to set a needle thread tension that matches various sewing conditions (such as thread, material and sewing speed) on the operation panel, store the data in memory and reproduce it.
- The needle thread tension can be separated according to stitching type or portion of a seam, such as the beginning part of the seam, in the middle of sewing and end of the seam (fastening stitch).



Improved working environment

Operator's fatigue is reduced

The LED hand light is now provided with color matching function using two colors (white/light bulb color) in addition to the conventional dimming function. Illumination is adjustable in five levels and dimming is in 10 levels to help reduce the eye fatigue of the operator who is engaged in sewing operation for extended hours.







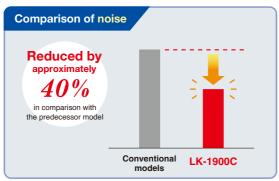
Mixed color

Light bulb color

Noise and vibration are reduced

This machine substantially reduces noise and vibration in comparison with the predecessor models to provide the wok environment that takes reduction of the operator's fatigue into consideration.

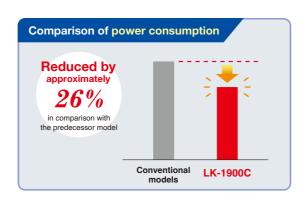
- Reduction of noise of the sewing machine by approximately 40%
- Stress on the ears is relieved
- Reduction of vibration of the sewing machine by approximately 7%
- Working stability is improved



Comparison at the sewing speed of 3,200 sti/min

Environmental-friendly power saving

Aiming at the creation of environment-conscious products, an encoder is mounted on the stepping motor. Thanks to the JUKI's unique control technology, power consumption of this machine is reduced by approximately 26% in comparison with the predecessor model.



Computer-controlled, High-speed, Bartacking Sewing System



The maximum sewing speed of 3,300sti/min and increased thread trimming speed help reduce the total cycle time to achieve increased production capacity. The LK-1900C is a computer-controlled high-speed bartacking machine with excellent seam quality. It is provided as standard with 100 different sewing patterns to support a wide range of stitching.

Many different models are prepared according to the type of materials

- The LK-1900C model comes in five different subclass models, such as S type (standard), H type (for heavy-weight materials), F type (for foundation), W type (with a 1.8 fold-capacity hook for heavy-weight materials) and B type (bird's nest preventing / shorter - thread remaining functions), to offer a choice according to any application.
- The needle's penetrating force into the material has been increased. This provides an improved responsiveness to heavy-weight materials for the H type machine.
- The W type has adopted a 1.8 fold-capacity hook, which reduces the frequency of bobbin-thread changing to enable highly efficient







F type (Attaching the shoulder straps to brassier)



H, W type (Bartacking crotch of jeans)

One touch button switching kit optional Part number: 40297574

It is a double-function enabling kit for converting the bartacking machine to the button sewing machine.

• This table only lists the sections that are different from the LK-1900C.

pec	ilications	
1	Max. sewing speed	2,700 sti/min
2	Lift of the work clamp foot	Max. 11 mm
3	Number of standard patterns	50 patterns

ocwing mode						
Button size	Button size					
	Outside diameter that can be adjusted (mm)					
Sewing size (mm)	Υ	0~3.5				
Jewing Size (IIIIII)	Х	0~3.5				

Shank buttons cannot be sewn.





The movable eye protection cover, shown in the photo, is optionally available.

Thanks to the Bird's nest preventing / shorter-thread remaining functions, manual thread-nipping is no longer required and gives soft and smooth feeling on the bartaking sections where directly contact skin such as brassieres and tank tops.

- The sewing machine eliminates so-called "bird's nests" (thread tangling in on the wrong side of the material at the beginning of sewing).
- Length of thread remaining on the material at the end of sewing has been reduced to 2 mm or less.*
 *Use #60-80 (TEX22-30) polyester spun thread



Dedicated bartacking machine for eyelet buttonholes. Three different sewing patterns are available to allow the sewing size to be changed with ease. The machine performs bartacking with the right and left parallel portions of the eyelet buttonhole drawn near to one another after the buttonhole is clamped under the work clamp foot, thereby finishing highly durable and well-tensed eyelet buttonholes. The material drawing amount can be adjusted to 3 mm at maximum.

The material drawing mechanism can be switched ON/OFF in accordance with the setting of the memory switch.

Computer-controlled, High-speed, Belt-loop attaching Sewing System

LK-1902C



Dedicated bartacking machine for attaching belt loops. The optimum number of stitches and sewing size can be quickly selected in accordance with the belt loop width, and six different straight line tacking patterns are provided as standard. Once you register preferred patterns to the pattern keys, you can call and/or change the target pattern by a simple touch of the relevant pattern key.

• Built-in LED marking light for alignment is not installed.

LIST OF OPTIONAL DEVICES FOR THE LK-1900C

No.	Name	Part number	Features	Supported models
1	Movable eye guard kit	40297869	The device that protects eyes only during sewing. The eye guard automatically goes up while the sewing machine is at rest to facilitate placement of the fabric.	All models
2	NFC terminal	40289481	The terminal for wirelessly sharing setting data of the sewing machine.	All models
3	One touch button switching kit	40297574	The kit for converting specifications of the bartacking machine to those of the button sewing machine.	LK-1900C
4	Panel cable assy L	40297363	A long cable to be used to install the operation panel on the table. (1.6 m for installation on the table)	Excluding the LK-1902C
(5)	Thread breakage detector kit	40298501	The device that detects thread breakage to stop the sewing machine.	All models
6	Pedal for standing work	M85205800A0	Conversion cable (separately available) is necessary to connect to the electrical control box.	All models
7	Pedal switch conversion cable assy for standing work	M90125900A0		All models
8	PK-57 Pedal for standing work	GPK570010B0	Conversion cable (separately available) is necessary to connect to the electrical control box.	All models
9	Pedal switch conversion cable assy for PK-57	M90135900A0		All models







① Movable eye guard kit

② NFC terminal

③ One touch button switching kit



⑥ Pedal for standing work
⑧ PK-57 Pedal for standing work

LK-1900C TABLE OF THE STANDARD PATTERNS (No.1 to No.100)






TABLE OF THE WORK CLAMP FOOT

No. of work clamp foot	1	2	3	4	5	6	7	8
		13518659(asm.)		13548557(asm.)	13542964(asm.)	135481	51(asm.)	13542451(asm.)
Work clamp foot	ξ	20 27 87 87 87 87 87 87 87 87 87 87 87 87 87		21 5	3.4	40.5	7 55	40 10 22 8.28
	14116107	14116404	14116800	14116305	14116206	13548003	13554803	14116602
		(without knurl)	(without knurl)					
Feed plate	25	25	20	21.2	11.4	25	27.4	24
Finger guard*			26224204			13548300		13533104
Application code	S	F	F	Н	_	S	Н	S
S (standard)	Installed on machine head	_	-	_	-	Option	_	Option
H (heavy-weight materials	_	_	_	Option	ı	Ι	Installed on machine head	_
F (foundation)	-	Option*	Installed on machine head*	_	_	_	_	_
M (knitted materials)	_	_	_	_	Option	_	_	_
W (with large hook, heavy-weight materials)	_	_	_	Option	_	_	Installed on machine head	_
BS (Bird's nest preventing / Shorter-thread remaining functions	Installed on machine head	_	_	_	_	Option	_	Option
BF (Bird's nest preventing / Shorter-thread remaining functions	-	Option	Installed on machine head	_	-	-	_	_

No. of work clamp foot	9	10	11	12	13	14	15	16	
	135719	955(asm.)	13561360(asm.)	14137509(Right) 14137608(Left)	40021871(Right) 40021872(Left)	40021874(Right) 40021875(Left)	40021877(Right) 40021878(Left)	40021880(Right) 40021881(Left)	
Work clamp foot	5.6	23 24.1	202	98 88 88 88 88 88 88 88 88 88 88 88 88 8	14 60	45	600 E	\$\partial \partial \part	
	14116503	14116909	14116701	14137707	40021873	40021876	40021879	40021882	
	(without knurl)	(without knurl)	(without knurl)	(without knurl)	(with knurl)	(with knurl)	(with knurl)	(with knurl)	
Feed plate	25 00	5.6	22	30	14.4				
BS (Bird's nest preventing / Shorter-thread remaining functions					40158195	40158196	40158196	40158196	
Finger guard*		1357	3407		26224204				
Application code	F	F	F	Н	S	S	S	S	
S (standard)	_	_	_	_	Option	Option	Option	Option	
H (heavy-weight)	_	_	_	_	_	_	_	_	
F (foundation)	Option*	Supplied with machine as accessory*	Option	Option	_	_	_	_	
M (knitted materials)	_	_	_	_	_	_	_	_	
W (with large hook, heavy-weight materials)	_	_	_	_	_	_	_	_	
BS (Bird's nest preventing / Shorter-thread remaining functions	_	_	_	-	Option	Option	Option	Option	
BF (Bird's nest preventing / Shorter-thread remaining functions	Option	Supplied with machine as accessory*	Option	Option	_	_	_	_	

^{*} For the foundation type (F-type) sewing machine for the European market, the work clamp foot No. 2 is installed on the machine head and the work clamp foot No. 9 is supplied with the machine as an accessory (packed together) (note that the work clamp feet No. 3 and No. 10 are not supplied with the machine).

TABLE OF THE OPTIONAL PARTS

Part name	Тур	Part No.	
Food plate blank	Without knurl/with plating	Sewing area 20×40	14120109
Feed plate blank	With knurl/with plating	Sewing area 20×40	14120307
	Without knurl/stainless steel*	Sewing area 20×40	14120505
	Without knurl/with plating	Sewing area 30×40	40021855
	Without knurl/without plating	Sewing area 30×40	40021856
t=1.2	Without knurl/stainless steel*	Sewing area 30×40	40021857
*Stainless steel t=0.5	With knurl/with plating	Sewing area 30×40	40021858
	With knurl/without plating	Sewing area 30×40	40021859
Work clamp foot face plate (asm.)	Face plate for presser blank		14121263
	With knurl/with plating (right)	Sewing area 20×40	14121701
Presser blank	With knurl/with plating (left)	Sewing area 20×40	14121800
(* • • • • • • • • • • • • • • • • • •	With knurl/with plating (right)	Sewing area 30×40	40021851
	With knurl/with plating (left)	Sewing area 30×40	40021852
t=3.2	With knurl/without plating (right)	Sewing area 30×40	40021853
	With knurl/without plating (left)	Sewing area 30×40	40021854
Work clamp STORY	With knurl/with plating (right)	40021869	
14 14 14 14 14 14 14 14 14 14 14 14 14 1	With knurl/with plating (left)		40021870
Needle hole guide	A=1.6 B=2.6 With relief slit Standa	B2426280000	
Tweedle flore guide	A=1.6 B=2.0 Without relief slit F ty	D2426282C00	
	A=2.3 B=4.0 Without relief slit H ty	14109607	
אש פש	A=2.7 B=3.7 Without relief slit for	extra heavy-weight material	D2426MMCK00
Finger guard (1)	A=56.5 B=64		13533104
В	A=59 B=74 For extra-large bartac	13548300	
Finger guard (2)	A=66.5 B=43 For lengthwise barta	acking	13573407
Finger guard (3) SM8040302TP	A=21.5 B=35.5 L=58.5 For specia	lly ordered work clamp	14120000
Kit for knit material	Kit parts for converting the machin medium-weight materials (S) type		40299251

 $[\]ast\,$ Install a finger guard suitable for each work clamp foot when replacing the work clamp foot.

SPECIFICATIONS

	Bartacking machine						
Model name	LK-1900CS	LK-1900CH	LK-1900CF	LK-1900CW	LK-1900CB		
Application	For medium-weight materials	For heavy-weight materials	For foundation	With 1.8 fold-capacity hook for heavy- weight materials	Bird's nest preventing / Shorter-thread remaining functions		
Max. sewing speed		3,300sti/min*		3,000sti/min*	3,200sti/min*		
Sewing area			30mm (L) × 40mm (W)				
Stitch length		(0.1~10mm (0.1mm step))			
Needle bar stroke			41.2mm				
Lift of the work clamp foot			ndard 14mm rse-rotation needle-up fo	unction)	Standard 11mm (by using the reverse-rotation needle-up function 14mm)		
Auto-lifter		Provided	as standard (stepping m	otor type)			
Needle thread tension	tension Active tension (electronic thread tension control system)						
Needle (at the time of delivery)	DP×5 (#14)	DP×17 (#21)	DPx5 (#11)	DP×17 (#21)	DP×17 (#14)		
Hook		Standard hook		1.8 fold-capacity hook	Standard hook		
Number of stitches that can be stored in memory	Max. 500,000 stitches						
Number of standard patterns		50 patterns					
Number of data that can be input			999 patterns				
Enlarging/Reducing facility	20~200% (1% step), Pattern enlargement/reduction can be done by increasing/decreasing the stitch length						
Memory method	Internal memory						
Bobbin thread counter		Provided	d as standard (up/down	method)			
Marking light		Provi	ded as standard (green	LED)			
Lubrication		Hool	c: minute-quantity lubric	ation			
Lubricating oil	JUKI New Defrix Oil No.2 (equivalent to ISO VG32)						
Sewing machine motor	Sewing machine motor 550W compact AC servomotor (direct-drive system)						
Power supply / Power consumption	Power supply / Power consumption 3-phase 200-240V / 230VA						
Weight	Machine head (Control box, motor, panel) 56.9kg						
Air consumption			_		6 L/cycle		

^{*} sti/min is the abbreviation for "stitches per minute"

Model name	Eyelet buttonhole bartacking machine	Belt-loop attaching machine				
моден пате	LK-1901CS	LK-1902CS	LK-1902CH			
Application	For medium-weight materials	For medium-weight materials	For heavy-weight materials			
Max. sewing speed	3,000sti/min*					
Sewing area		30mm (L) × 40mm (W)				
Stitch length		0.1~10mm (0.1% step)				
Needle bar stroke		41.2mm				
Lift of the work clamp foot	(by using the r	Standard 14mm everse-rotation needle-up fu	nction 17mm)			
Auto-lifter	Provide	d as standard (stepping moto	or type)			
Needle thread tension	Active tension (e	lectronic thread tension cont	rol mechanism)			
Needle (at the time of delivery)	DPx5 (#14) DPx17 (#21)					
Hook		Standard hook				
Number of stitches that can be stored in memory	Max. 500,000 stitches					
Number of standard patterns	No. 11, 12, 13 No. 17, 18 (19, 20, 21, 22*) "This device has been factory-set to invoking prohibited" status at the to delivery.					
Number of data that can be input		999 patterns				
Enlarging/Reducing facility	20~200% (1% step by increasing/decr	o), Pattern enlargement/reducesing the stitch length	ction can be done			
Memory method		Internal memory				
Material drawing amount		Max. 3mm				
Bobbin thread counter	Provid	ed as standard (up/down me	ethod)			
Marking light	Provided as standard (green LED)					
Lubrication	Hook: minute-quantity lubrication					
Lubricating oil	JUKI New Defrix Oil No.2 (equivalent to ISO VG32)					
Sewing machine motor	550W compact AC servomotor (direct-drive system)					
Power supply / Power consumption		3-phase 200-240V / 230VA				
Weight	Machine head (Control box, motor, panel) 56.9kg					
	_					

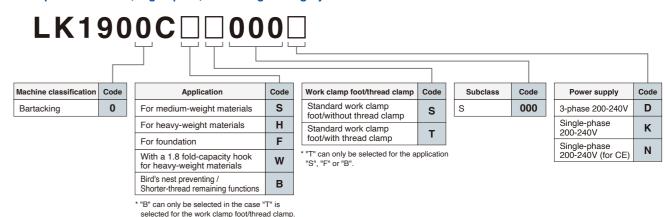
^{*} sti/min is the abbreviation for "stitches per minute"

WHEN YOU PLACE ORDERS

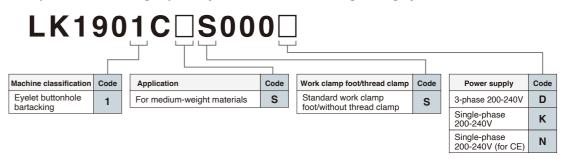
Please note when placing orders, that the model name should be written as follows:

Machine head, control box, panel

Computer-controlled, High-speed, Bartacking Sewing System



• Computer-controlled, High-speed, Eyelet buttonhole bartacking Sewing System



• Computer-controlled, High-speed, Belt-loop attaching Sewing System

