

# **B-1E** Series

Computer-controlled, High-speed, Buttonholing Machine



# **SPECIFICATIONS**

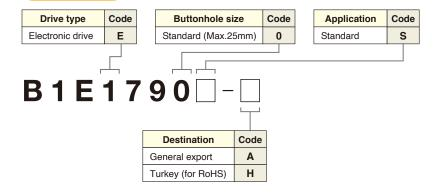
Model name	B-1E1790S		
Application	Standard		
Lubrication	Semi-dry head (Hook: minute-quantity lubrication)		
Max. sewing speed	4,200sti/min*		
Size of cloth cutting knife	6.4~31.7mm (1/4"~1-1/4")		
Buttonhole length	Max. 41mm (Standard-equipped presser foot: Max.25mm)		
Needle thread tension	Active tension (electronic thread tension control system)		
Needle (at the time of delivery)	DPx5 (#11) #11~#14		
Lift of the work clamp	14mm (17mm when the reverse-rotation needle-up function is used)		
Auto-lifter	Provided as standard (Stepping motor)		
Needle throwing system	Stepping motor		
Cloth feeding system	Stepping motor		
Cloth cutting knife system	Stepping motor		
Number of standard patterns	30 patterns		
Patterns in memory	500 patterns		
Machine head drive system	Compact AC servomotor (direct-drive system)		
Lubrication oil	Sewing machine oil #10 (ISO VG10)		
Power supply / Power requirement	Single-phase 220V		
Power consumption	590 VA		
Weight	Machine head 54.5kg, Control box 6.5kg, Operation panel 0.65kg		

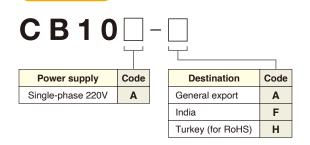
<sup>\*</sup>sti/min is the abbreviation for "stitches per minute"

# WHEN YOU PLACE ORDERS

Please note when placing orders, that the model name should be written as follows:

#### Machine head







2-11-1, TSURUMAKI, TAMA-SHI, TOKYO 206-8551, JAPAN PHONE: (81) 42-357-2370 FAX: (81) 42-357-2274

https://www.juki.co.jp/en

- \* Specifications and appearance are subject to change without prior notice for improvement.
- \* Read the instruction manual before putting the machine into service to ensure safety.

  \* This catalogue prints with environment-friendly soyink on recycle paper.
- \* Paper from responsible sources FSC™ C001712

APRIL, 2024 Printed in Japan(TN)



### **Active tension (electronic thread tension control mechanism)**

The needle thread tension can be separately set for the parallel section and bartacking section of the buttonhole seam according to various sewing conditions (thread, material, sewing speed, etc.) given, and those setting data can be stored in memory. The needle thread tension can be changed over at the parallel and bartacking section of the buttonhole seam without fail, thereby producing beautifully-finished buttonhole stitch shape. The needle thread tension to be employed at the beginning and end of sewing can be set individually. This helps prevent slip-off of the thread at the beginning of sewing and unravel of the finished seam.

### **Main functions driven electrically**

The electric-driven mechanism has been adopted for the work clamp foot lifter, needle / bobbin thread trimmers, work clamp foot pressure regulator, cloth trimming knife and thread tension controllers, thereby ensuring stable sewing that produces beautiful seams with less operating noise.


#### Oil stains are eliminated



Thanks to our advanced dry-head technology, the frame (needle bar and thread take-up) no longer requires lubrication. This prevents the material from being stained with lubricating oil.

# Lift of the work clamp

The work clamp foot lifting height can be set as desired. The work clamp foot can be lifted as high as to 17 mm by the use of the reverse-rotation needle-up function.



# **LED** light

The LED light is located on the underside of the arm jaw. It reduces operator fatigue and improves work efficiency. It is provided as standard for all models of the B-1E Series.



# 3-1E Series

# A large color LCD touch panel for touch operation

The larger screen of the color LCD touch panel displays sewing data such as the stitch shape and stitch number. These allow intuitive operation of the touch panel.

## **USB** port

The color LCD touch panel is provided as standard with a USB port. This means that the sewing machine data management and software updating can be carried out with ease by means of the USB port.



# As many as 30 different buttonholing shapes are provided as standard

As may as 500 different sewing patterns can be stored in memory.

The sewing patterns that are stored in memory can be selected as desired through the operation panel.

Sewing Shape List					
01 Square	02 Round	Radial Square	04 Radial	Radial Straight Bar-tacking	
Radial Taper Bar-tacking	Eyelet Square	Eyelet Radial	Eyelet Straight Bar-tacking	Eyelet Taper Bar-tacking	
Semi-lunar	Round Square	Semi-lunar Square	Semi-lunar Straight Bar-tacking	Semi-lunar Taper Bar-tacking	
Eyelet Semi-lunar	Eyelet Round	Square Radial	Square Semi-lunar	Square Round	
Square Straight Bar-tacking	Square Taper Bar-tacking	Radial Semi-lunar	Radial Round	Semi-lunar Radial	
Semi-lunar Round	27 Bar-tacking	Ba-tacking Right Cutr	Bar-tacking Left Cut	Bar-tacking Center Cut	