SPECIFICATIONS

Model Provided with automatic thread trimmer	LZ-2290CF-7	LZ-2290CS-7		
name Not provided with thread trimmer	_	LZ-2290CS		
Specification	Full digital type	Digital type		
Max. sewing speed *2	5,000 sti/min*1 (4,000 sti/mi	n at the time of shipment*1)		
Max. zigzag width	Standard 8 mm (up to 10 m	nm by changing the gauge)		
Needle throwing mechanism	Motor	control		
Feed mechanism (horizontal direction)	Motor	control		
Feed mechanism (vertical direction)	Motor control	Mechanical type		
Max. feed amount	5.0mm (2.5 mm at th	ne time of shipment)		
Thread take-up lever	Rotary thread	take-up lever		
Thread tension control mechanism	Rotary active tension	Rotary type (spring-adjustment type)		
Multi-layered portion detection device	Provided	Not provided		
Presser system	Spring type (AK156 active presser type is digital type)	Spring type		
Amount of lift of presser foot	Hand lifter: 5.5mm / Knee-lift	er: 10mm / Auto-lifter: 10mm		
Auto-lifter	Selected on the machine head (motor control)			
Hook	DP hook (titanium-coated inner hook)			
Needle (at the time of shipment)	ORGAN DP x 5 (#10), SCHMETZ 438 (Nm 75)			
Operation panel	Color touch panel (provided with the NFC function)			
Number of standard sewing patterns	11 types, 20 patterns			
Memory capacity for custom patterns	200 patterns			
Max. number of stitches	500 stitches/pattern			
Continuous sewing pattern	Max. 20 patterns, 20 steps; 2,000 stitches/step			
Main body input function	Provided (through t	he operation panel)		
Hand switch	Triple switch (custor	n-setting is possible)		
LED	Provided as standard (provided w	vith the dimmer / toning functions)		
Bobbin winder	Built in the top part of machine head			
Machine head drive	Compact AC servomotor: 400 W (direct-drive type)			
Oiling	Semi dry (Frame: Lubricated with grease; Hook: Oil is supplied from the tank)			
Lubricating oil	JUKI New Defrix Oil No. 1 (equivalent to ISO VG7)			
Distance from machine arm to needle / Bed size				
Power consumption	600VA	530VA		
Product weight	49. 8kg	Provided with thread trimmer: 49.0kg Not provided with thread trimmer: 48.4kg		
*1 sti/min is the abbreviation for "stitches per minute"	*2 The maximum sewing speed varies depending on the stitch shape			

*1 sti/min is the abbreviation for "stitches per minute". *2 The maximum sewing speed varies depending on the stitch shape

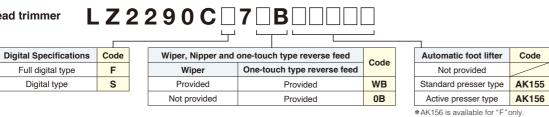
WHEN YOU PLACE ORDERS

Please note when placing orders, that the model name should be written as follows:

Machine head

• without automatic thread trimmer LZ2290CS0B

• with automatic thread trimmer





		1			
Digital type	Code			Power supply	Code
Full digital type		5		Single-phase 100~120V	S
Digital type		6		3-phase 200~240V	D
				Single-phase 200~240V	К
				Single-phase 200~240V (for ce)	Ν
			3	Single-phase 200~240V (for china)	U



2-11-1, TSURUMAKI, TAMA-SHI, TOKYO 206-8551, JAPAN PHONE: (81) 42-357-2370 FAX: (81) 42-357-2274 https://www.juki.co.jp/en

* Specifications and appearance are subject to change without prior notice for improvement * Read the instruction manual before putting the machine into service to ensure safety. * This catalogue prints with environment-friendly soyink on recycle paper. * Paper from responsible sources FSC[™] C001712

51 EMS JSAE389

Code

MARCH, 2023 Printed in Japan(TN)



Inspire the Knowledge in Sewing Adjustment **Epoch-making Sewing Systems in history**





Digital sewing system proposes the production process added with a computerized new value to all the people who engage in production.

Semi-Dry head, Digital Zigzag Stitch Sewing System



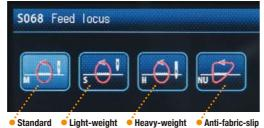
Horizontal-/vertical-drive digital feed mechanism full digital

The horizontal-/vertical-feed mechanism is controlled by motor. The sewing machine can be adjusted with ease by operating the operation panel.

The sewing machine provides the best-suited sewing performance according to the process and material.

Change in feed timing has been a time-consuming operation. For the LZ-2290C, however, feed timing can be changed with ease by operating the operation panel. It is therefore possible to set the feed timing so as to produce the seam quality (soft⇔standard⇔hard) that is suited to the process.

In addition, the feed locus can be changed to that for preventing material slippage. With these improvement, the sewing machine provides further enhanced responsiveness to materials.



JUKI

materials materials sewina

Rotary-type active tension has been adopted full digital



The LZ-2290C is the world's first sewing machine that comes with the rotary-type active tension. Conventionally, it has been difficult to adjust the thread tension when the remaining amount of bobbin thread has reduced. This sewing machine, however, is able to correct and

stabilize the thread tension by means of the active tension. In addition, the thread tension can be corrected according to the sewing speed, thereby contributing to improved seam quality.





Active presser type can be selected full digital

Thanks to the adoption of the active presser foot, the presser foot pressure can be corrected according to the sewing speed, and jumping during high-speed sewing can be suppressed.

(Select automatic foot lifter AK156 type at the time of factory shipment)

Multi-layered portion detection device is provided full digital

The LZ-2290C is provided with the multi-layered portion detection device. Sewing conditions on a flat portion and that on a multi-layered portion of material can be respectively set.

As a result, conventional problems that are likely to occur when sewing a multi-layered portion of material such as stitch gathering and loose stitches can be prevented.

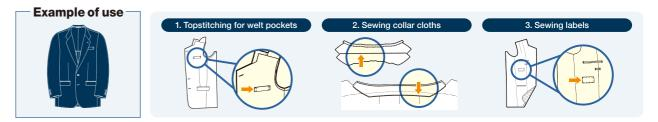
Sewing of diversified patterns is possible



The sewing machine is provided as standard with 11 types/20 patterns of basic stitch shapes. Sewing patterns such as zigzag stitching, T stitching and pattern sewing can be selected on the new operation panel of the main body, thereby substantially increasing the facility operation rate.

In addition, a sewing pattern can be created for the brassiere sewing process for sewing a brassiere while skipping its bone portions. This also helps increase productivity.

For men's garments, the machine is used in processes such as topstitching for welt pockets, sewing collar cloths and sewing labels. For ladies' garments, it can perform pattern stitching for the collars and front bodies of jackets and blouses. In addition, original patterns can be created using the custom pattern feature, enabling the machine to be utilized for a broader range of uses.

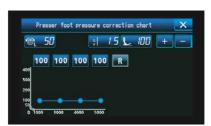


Sewing pattern

	P											
Name of	Straight	Standard	2-step	3-step	Scallop (left)			Scallop (right)				
pattern	stitch	zigzag	zigzag	zigzag	Standard	Crescent	Equal-width	Equal-width	Standard	Crescent	Equal-width	Equal-width
Stitch pattern		\sim	\sim	\sim	humme	MMMM.	MMMMM	hm	hymmww	MMMMM	WWWWW	MMM
Number of stitches	1	2	4	6		24		12		24		12
Name of pattern	Blind stitch (left)	Blind stitch (right)	T-shape stitching(left)	T-shape stitching(right)	Pattern stitching 1	Pattern stitching 2 (fagoting)	Pattern stitching 3	Pattern stitching 4	Custom pattern			
Stitch pattern	Λ Λ	$\lambda_{-}\lambda_{-}\lambda_{-}\lambda_{-}\lambda_{-}\lambda_{-}\lambda_{-}\lambda_{-}$	E	Ē	ŧ	×	xXX	5252	Ŵ		n pattern data si	
Number of stitches	2-	+a	3	3	6	6	6	6	Max.500	has been substantially increased to store 200 patterns in memory.		

Custom pattern









Various digitalized functions

Data and sewing machine management with IoT (Internet of Things)

A "Two-way" contactless communication for parameter adjustment data can be conducted with the sewing machine by a commercial Android terminal. This feature allows sewing machines in a sewing line to be uniformly set and status checked quickly, thereby contributing to stabilization in product quality.

Control panel is standardized with USB ports, promising simplicity in data management and system updates.



JUKI Smart APP allows you to send and confirm various data

In the application, there are items of management setting (terminal registration), sewing machine data (sewing data), problem-solution chart. In the problem-solution chart, we can generate production graphs, the availability chart, etc. for each acquired sewing machine data so it can be used for checking the current situation and analyzing it.

IKI Smart App 3		Cutput chart	
Seving machine data	and the second	-	
C Management setting			de elle elle elle elle elle elle elle e
ht			
			T Ĭ T
		Ser. No. Dispersion controllegements 61 6 controllegements 6 6 controllegements 60 66 controllegements 60 66 controllegements 60 66	

*Android OS Version 6.0 is recommended to use JUKI Smart APP (Operation is confirmed with respect to Versions 5.0 and later.) Contact JUKI distributor in your area for how to use the application software.

77	The sewing machine can be paired with equipment	
21	The sewing machine can be paired with equipment which supports NFC (Near Field Communication) only by holding the equipment over the sewing machine.	
Y	only by holding the equipment over the sewing machine.	

Energy-saving function

Automatic OFF function of the operation-panel backlight

Back light of the panel is automatically turned off in the case the operation panel is not operated for a certain period of time. (The setting is from 1 to 20 minutes.)

Sleep mode (Automatic power-OFF function)

If no operation is carried out for a predetermined period of time, the power supplies to the motor, etc. (The setting is from 1 to 50 minutes.)

*These options can be set up on the operation panel.

JUKI ECO PRODUCTS The LZ-2290C is an eco-friendly product which complies with JUKI ECO PRODUCTS standards for protecting the environment.



• The sewing machine complies with the "Juki Group Green Procurement Guidelines" on the use of hazardous substances, which is stricter than other restrictions, such as those of the RoHS Directive.

For details of JUKI ECO PRODUCTS, refer to: https://www.juki.co.jp/en/company/eco *The RoHS Directive is an EU Directive limiting the use of 6 hazardous substances (lead, hexavalent chromium, mercury, cadmium, PBB and PBDE) in electrical and electronic equipment. The Juki Green Procurement Guideline is the voluntarily established criteria to eliminate not only the aforementioned six substances, but also other ones which also adversely affect the envi

Comfortable working environment is created

Structure with no oil pan

LED light



The semi-dry machine head that is supplied with grease has been developed. With this machine head, oil stains on sewn products are reduced.

standard on the undersurface of arm jaw. In addition to the conventional function of the LED light, the color shade can be changed over as "white⇔neutral color (initial value)⇔ incandescent" so as to help reduce the operator's eye fatigue.

Triple hand switch



The triple type hand switch has been introduced. The switch supports many different functions such as touch-back function, mirror function and multi-layered portion correction function.

OPTION

Descri	ption	Part	
Presser bar	Presser foot connecting	D1501-5	
Presser connecting rod	components (Replaceable presser bar)	D1502-5	
Presser foot connecting foot	Presser foot connecting	B1551-5	
Screw	components	SS-7090	
Presser adjustment spring (φ1.2)		B150522	
Presser adjustment spring (φ1.6)			
Hard-point hook		225-265	
Presser foot asm.		2259156	
Feed dog		1006400	
Throat plate asm.	blate asm. Gauge set for fagoting		
Fagoting folder asm.		MAM097	
Screw		SS5110	
Automatic foot lifter asm.: AK-155			

Features 583-H00 The aforementioned parts are used when a lockstitching type presser foot is 583-H00 installed on the machine 586-000 *Presser foot connecting components (Replaceable 0910-TP presser bar) cannot be attached to LZ-2290CF-7/AK-156. To reduce the presser foot pressure 227T00 when sewing light-weight materials, etc. To reduce jumping of the presser foot 52000A when sewing at a high-speed 578 The blade point of this hook prevents abrasion. 64 04 54 700BA0 0710SP 90 AK-155 can be retrofitted to LZ2290CF-7 and LZ2290CS-7. Parts for sewing with thick thread (recommended needle: DPx5 #21, 134SUK Nm130) [Set part number] • for LZ-2290CF: 40231251 • for LZ-2290CS: 40231250





Knife unit 225-56054 Presser foot (asm.) 225-80369

Needle thread guide D1440-583-H00



The LED light is provided as

Cooling fan



The cooling fan is laid out at the position that is best to reduce the heat generated by the hook unit.

Back lever

The back lever (reverse-feed lever) is provided as standard so as to support delicate sewing operations.

Hook timing adjustment mode

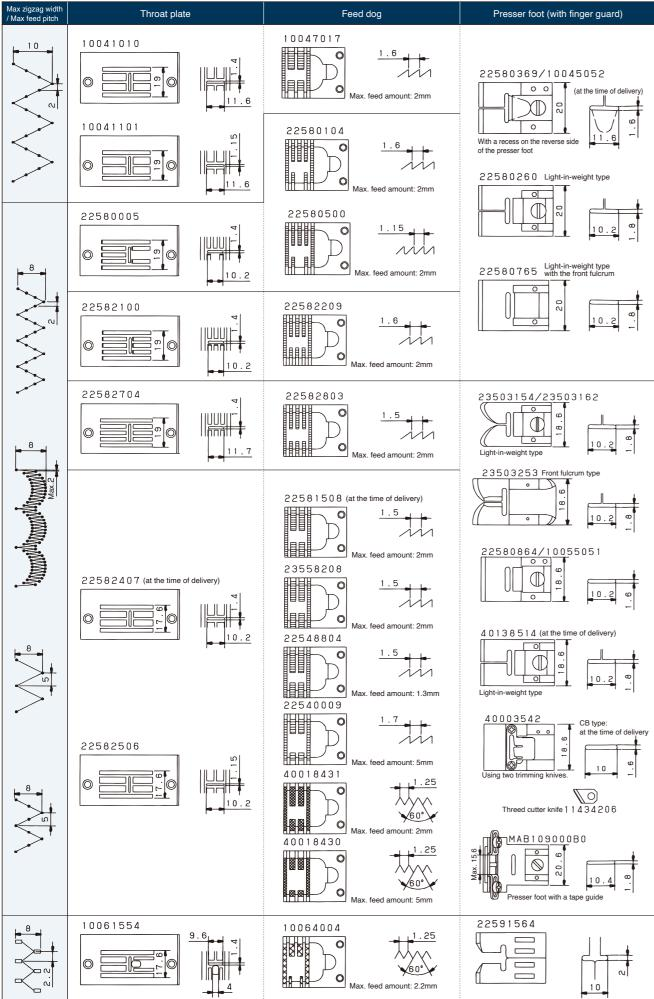
Hook timing can be safely adjusted while leaving the sewing machine ON by setting operation mode to the "Hook timing adjustment mode" on the operation panel.

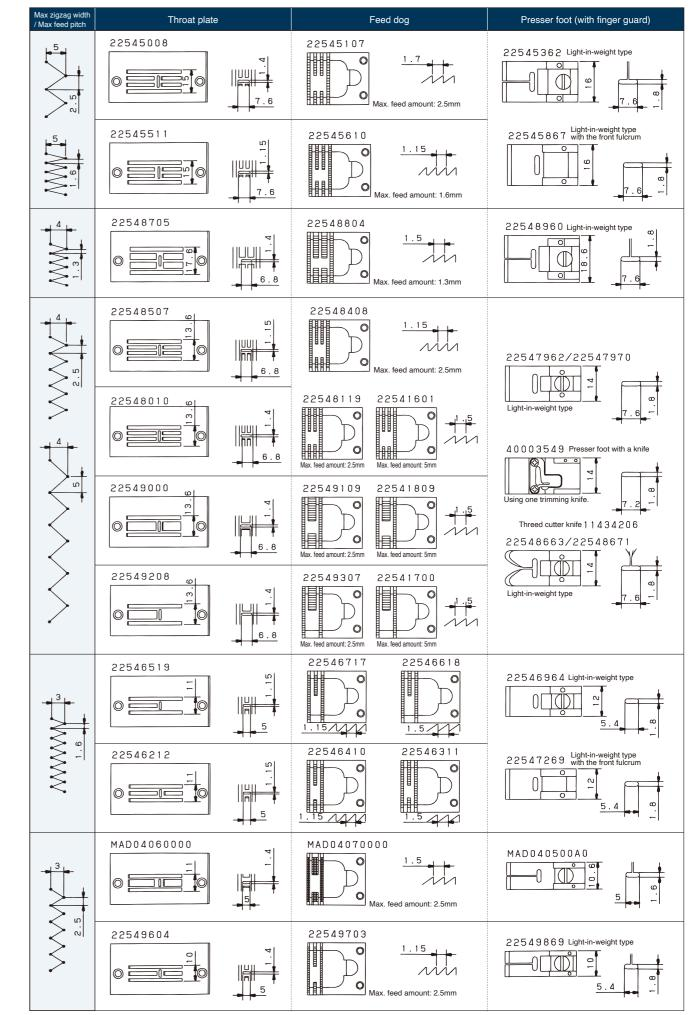
Thread tension disk (asm.) for 17-2290CS 40017095



AT thread tension (asm.) for LZ-2290CF 40172470

List of the major gauges





Two different part numbers are assigned to one presser foot (ex. 22547962 and 22547970), if you place a order for 22547962 (left number), factory supplies you presser foot installed with a big figure guide, 22547970 (right number) with small finger guide respectively.